

Memory Verse:

Romans 15:13

"Now may the God of hope fill you with all the believing that you may abound in hope by the power of the Spirit

Bible ry:

Jesus Meets a (John 39)

ons

The Police of the Lord I Have Folia Charliend it Jesus I've Got Petroke River There's Within My Heart I Will Enter Ms Gates Iking in Sunlight

Preparatory Considerations:

- 1. This class is divided into five "brownstruction. To ensure that all the material is covered, you will want to consider careful each block of instruction in preparation for class.
- 2. Read all the ture referenced in the esson.
- 3. Make supplied and all materials are prepried for the students' use. The following materials will be required for this class:

esso One—Lesson One Memory Verse Poster;

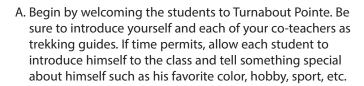
Lesson One Focus Boomerang; Helpless to Hopeful Definitions; Complete the Picture reproducibles (3) and Solution (1)

- Bible
- Bonzer (Block One)
- scissors (Block Four)
- Pointe Pen s (Block Four)
- masking tape (Block Four)



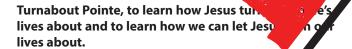
INTO THE OUTBACK!

- Welcome students.
- Record attendance.
- Introduce the theme, Turnabout Pointe.



B. Explain the theme of the VBS.

- In this VBS, we will be hiking through Australia.
 Australia all the way on the other side of the world.
 That's why most folks call it the Land Down Under.
- 2. Not only is Australia on the opposite side of the world, it is also different from the States in lots of ways. Do you know some ways Australia is different from the States? Allow students to share their ideas.
 - a. The water in Australia spins the opposite way when it goes down the drain.
 - b. The seasons are opposite from our seasons.
 - When it is summer here, it is winter in Australia.
 - c. The constellations are different.
 - Southern Cross, the Jewel Box cluster; the Emulation
 Sky, the Large and Small Magellanic Clouds
 - We see constellations in different seasons: Ex. V
 Orion in the winter, but Australia sees it in the sun
 - Our stars move from left to right; move right to left.
 - d. The competitive sports are difference.
 - cricket instead of baseball, rugby instead all, soccer is called football, etc.
 - e. Measuring systems are different.
 - Australians use the metric system: kilometers/miles, Celsius/Fahrenheit, light
 - f. They have a lot of an man the states:
 - koala, kangaroo, dip dip dan dar devil duck-billed platypus, okaburr emu
 - g. They speak English, but he wage is afferent
 - G'day=Hello, Mate=Friend Mate Richard Review (actual or true, Tucker food, Good on ya!= Good job, Australia=Straya, Australian, United State or America=States, bushwalke
- C. Repair the state of the stat



Introduce the VBS theme verse. "Therefore, if any he is in Christ, he is a new contion; old thing the payed away; behold, all things were come new come new come news turns our lives about, we can a new come new." Are you read, the carry now Jesus can Turnabent our life?

- D. P. C. Charles nove the Helple's to Hopeful Definitions and and the Done Focus Comerangs visual from the ual Alaso ckage. Cut apart the definitions, and place the Done on the table. One at a time, allow students to pull describe on from the backpack, decide if it defines Helpless the pecul, and place it with the appropriate boomerang. Work with your students to help them gain an understanding of both terms. ASK:
 - Have you ever felt helpless?
 - that are some times when we might feel helpless?
 - In what ways are the words helpless and hopeful ifferent?
 - What part might Jesus play in helping a person's life Turnabout from helpless to hopeful?





JESUS MEETS A MAN BY A POOL

- Discover what happens when Jesus Meets a Man by a Pool.
- Explore how Jesus can help us **Turnabout** from Helpless to Hopeful
- A. The Bible stories in this VBS are about people who needed Jesus' help to Turnabout. Each of them had different needs, but, despite the origin of their needs, Jesus was the answer. He was able to change each one for the better and make them a new creation. Have students turn to page 1 of their Travel Log (Student Book) where the lesson text has been written. Allow students to take turns reading from the Bible Story. Text is taken from John 5:1-9
- B. Review the Bible story by asking the following questions:
 - In what city does our Bible story take place? Jerusalem
 - What was the name of the pool by which Jesus walked in our Bible story? The Pool of Bethesda
 - Who gathered each day at the Pool of Bethesda? The sick, the blind, the lame, the paralyzed, etc.
 - Why did they gather at the Pool of Bethesda? They believed the pool had miraculous healing powers.
 - When Jesus passed by the pool, whom did He se A man with an infirmity who could not walk
 - How long had the man been sick? 38 years
 - What was the first thing Jesus said to the man? Do you want to be made well?
 - Why do you believe Jesus asked this quenot know what Jesus was thinking, but it think that a person who had been lying for 38 years might have no desire to be made with man liked his life just as it was. It is difficult to someone who does not want to be helped.

- How did the man respond to Jesus' question?
 responded to Jesus by telling Him he had never had anyone to help him, and after all these years, he had lost hope.
- How did Jesus tur man's life ab fine et ad him to pick up his bed a life healed him to healed him to what do you thin. In the form of after Jesus
- What do you thin, line fo n after Jesus healed him? What do you have nt have done? Life was different for this man. longer stranded by hims day, every day, with choices. He could make new frience. He could take long pla, uld do almost anything children. He nted. he first time in 38 years, he had hope beg 🐼 Jesus stoppgal and helped him.
- C. Displace to mory Vers Poster for Lesson One in preparation of the Paren.







LIFE TURNED ABOUT

- Introduce Memory Verse.
- Explore how Jesus can help us Turnabout from Helpless to Hopeful
- A. Introduce the memory verse for Lesson One. "Now may the God of hope fill you with all joy and peace in believing, that you may abound in hope by the power of the Holy Spirit." (Romans 15:13). Have you ever felt helpless like you don't know what to do or where to turn? That can make you have an empty feeling inside.
 - What happens when we believe in God? We will be filled with joy and peace. This verse tells us that God wants to fill that empty space with His hope.

God wants to take us from our lowest point and fill us with joy and peace so that we are abounding in hope, or full of hope. Our God is a God of hope. He wants to give that hope to us.

B. You will be using the *Lesson One Focus Boomerangs* visual that you used in Block One. As VBS progresses, all ten boomerangs will be displayed on the wall. If you wish, you can display them on a bulletin board with a heading such as *Life Turned About*.

A boomerang is a throwing stick used by the aboriginal (or native) people who live in the Outback of Austr. The boomerang's unique design causes it to turn ab central axis. Some are designed to be thrown straig whatever one wishes to hit. The shape of the return boomerang causes it to return to the thrower. The flit of a skilfully thrown boomerang will curve back to where it started.

There are times in our lives when we are like a large way. We are headed with great speed in one direction, are headed in the wrong direction, spinning our control. The good news that when we return to Jesus when He is the focus of our lives when the lip us Turnabout, and send us in the right are

What made the plan by the pool fee helpless? The pled man probably fell very alone and invisible the may have at in the very me specific and the pled that anything would be specified as a second that anything would be specified as a second to second that anything would be specified as a second to second that anything would be specified as a second to second that anything would be specified as a second to second that anything would be specified as a second to second that anything would be specified as a second to second the second that second the second to second the second t

Show the Hopeful Boomerang to stude the dissus help the man Turnabout to become keeping the crowd of people, Jesus saw him and cared a single command, Jesus turned his whole life a gave the man hope for his future.



C. Place the boomerangs on the wind the blieve in God, we will be fill the with joy and peace. But what should we believe to the section steed, Turnabout. Here you will be through Jacus. As a class, look up and be used to the verse, they discuss the verses. Have studied are as line on the map from the verse to the correct.

Jesus sees


Even among the frowd of sick people, Jesus saw one man who needed Han. Whatever troubles we may face, we can now that Jesus sees us when we are in need.

car about me.

Jesus cares about us and our needs. He takes the time to help each of us as individuals.

• Losus has the power to help me.

The man who could not walk had spent 38 years trying to find help by the Pool of Bethesda. Jesus was the One who had the power to heal him. Jesus' power is greater than we can ever imagine.



AUSSIE ACTIVITIES

• Reinforce the lesson.

• Create a hands-on learning experience that will solidify the lesson in the students' minds.

· Have fun!






Materials needed: Visual Aid marked Lesson One—Complete the Picture scissors
Pointe Pencils

Before class, make several copies of the three Complete the Picture reproductive cut them apart. Make sure that you have more pieces of paper than you students. Tape the papers on the wall of the classroom a students' eye level. per which to work. Give each student a pencil, and have them find a piece of The object of this activity is to incorporate the scribble int ture ey will drav thus making something good or useful out of somethin or in After the students have completed their pictures, give the about the pictures they have drawn. ASK: Was good re some inig or beautiful out of a scribble? In our live el like beautiful, completed picture or do we sometim mplete, insignif ant, or like a ol and make him scribble? How did Jesus change the litt or by the complete? What some ways Jesus can do the same

The scribbles are taken from
Turnabout Pointe artwork.
If you want to see the completed pictures, you will find them on the
Turnabout Pointe

Multimedia CD.



CHANGE ME

Have students stand in a tight circle, facing inward, and tell them to close their eyes. Walk around the outside of the circle, and touch one student on the back. This student will be the *Changer*. He will change the other students into a designated object. The designated object can be anything from a tree to a kangaroo to a ballerina. Be sure to change the object before each round and inform the students.

Once the students have opened their eyes, they will then begin walking randomly around the room and shaking hands with other students. When the *Changer* shakes another student's hand, he should scratch the palm of the other student's hand with his finger. (You may need to show the students how to do this.) The other students should not give away the identity of the *Changer*. Instead, they should wait until they have shaken the hand of one more student before changing into a tree, kangaroo, ballerina, etc. At any time, any of the other students can stop the game and guess the identity of the *Changer*. However, if they are wrong, they must sit out for the duration of that round. Continue playing until the identity of the *Changer* has been revealed. Choose another *Changer*, and play again. SAY: Just as Jesus changed the lamb man in the story today, He can change us today. What are some way change us and make us better.



You may want to include an alternate activity

FREEZE TAG

Materials needed: masking tape

Clear a large open area, and place a strip of macking tree end of the area and a strip at the other end of the area. The area in between it is best if the playing area is at least 20 feet across.

for those who do have physical limitations.

e end of new ea and a strip at the is best if the playing area is at least

Choose two students to be the "Freezers." If your cla (few than seven), you may choose to play with only one "Freezer." er sadents must stand together outside the playing area behind one The two Freezers will stand inside the playing area. All the of the strips of tape. The object of the game is to get the entire cam of students from one side of the playing area to the other. The Freezers will attempt to stop riging students. A Freezer can only tag a student inside the playing area. When a student leaves the playing area, he is eenter the alaying area from the starting position. When a Freezer tags a student, that student can no longe walk ut mus place. At any time, any of his teammates can rescue him by tagging him. (You may decide to make step outside the playing area every 15 seconds to keep the Freezers from rt.) Play a being able to stand beside a fr ong as you wish. ASK: How did it feel to be unable to walk? How did it feel when one of your friends help to the o walk **Jain?** Relate their feelings to the probable feelings of the man Jesus healed.

RAVEL LOG

Allow the stude as to complete the activities from Lesson One in their Student Books.

